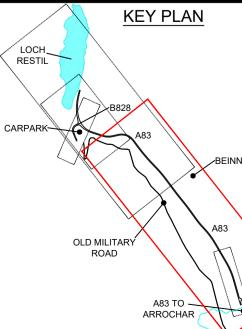
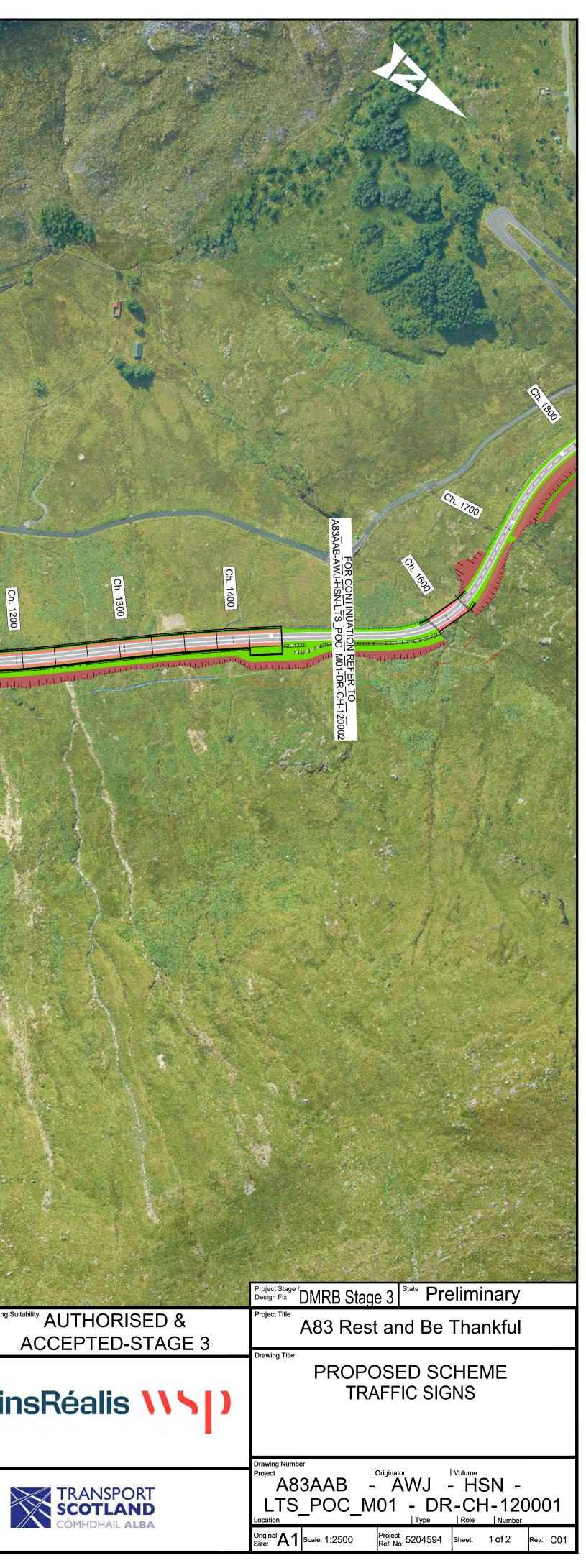
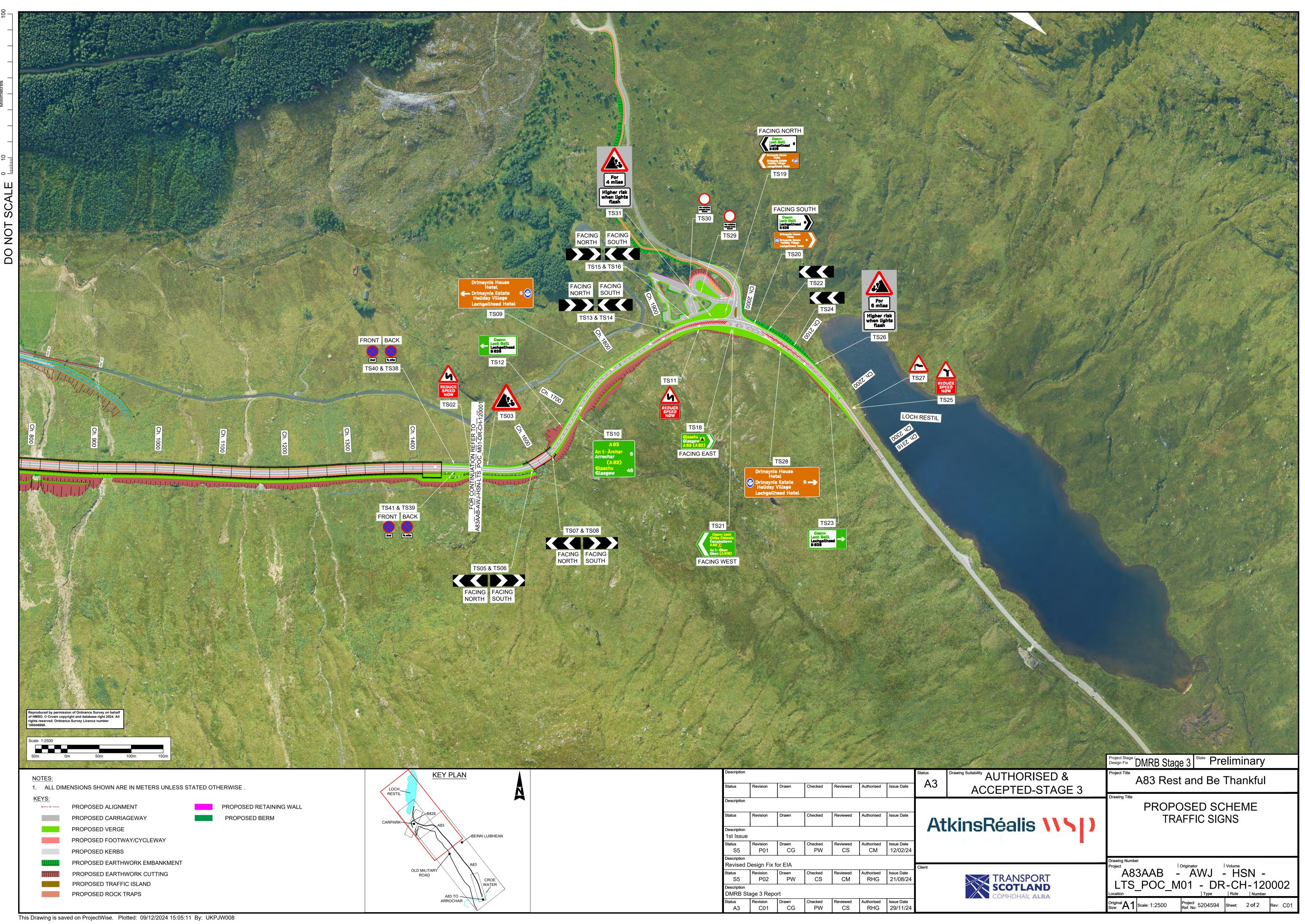
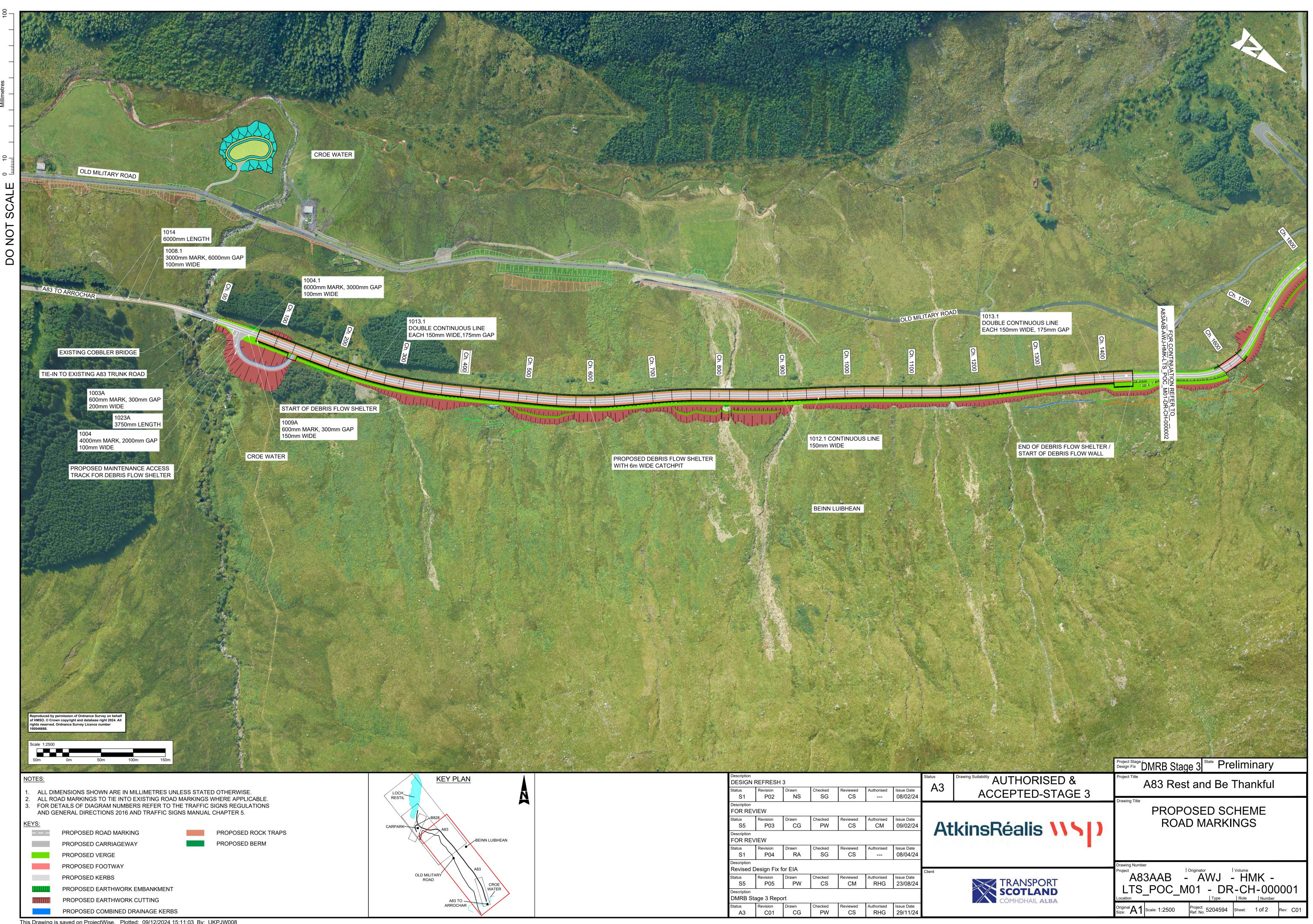


<u>∧EYS:</u> ⊢⊢⊢—	PROPOSED ALIGNMENT
	PROPOSED CARRIAGEWAY
	PROPOSED VERGE
	PROPOSED FOOTWAY
	PROPOSED KERBS
	PROPOSED EARTHWORK EMBANKMENT
	PROPOSED EARTHWORK CUTTING
	PROPOSED COMBINED DRAINAGE KERBS
	PROPOSED ROCK TRAPS
	PROPOSED BERM



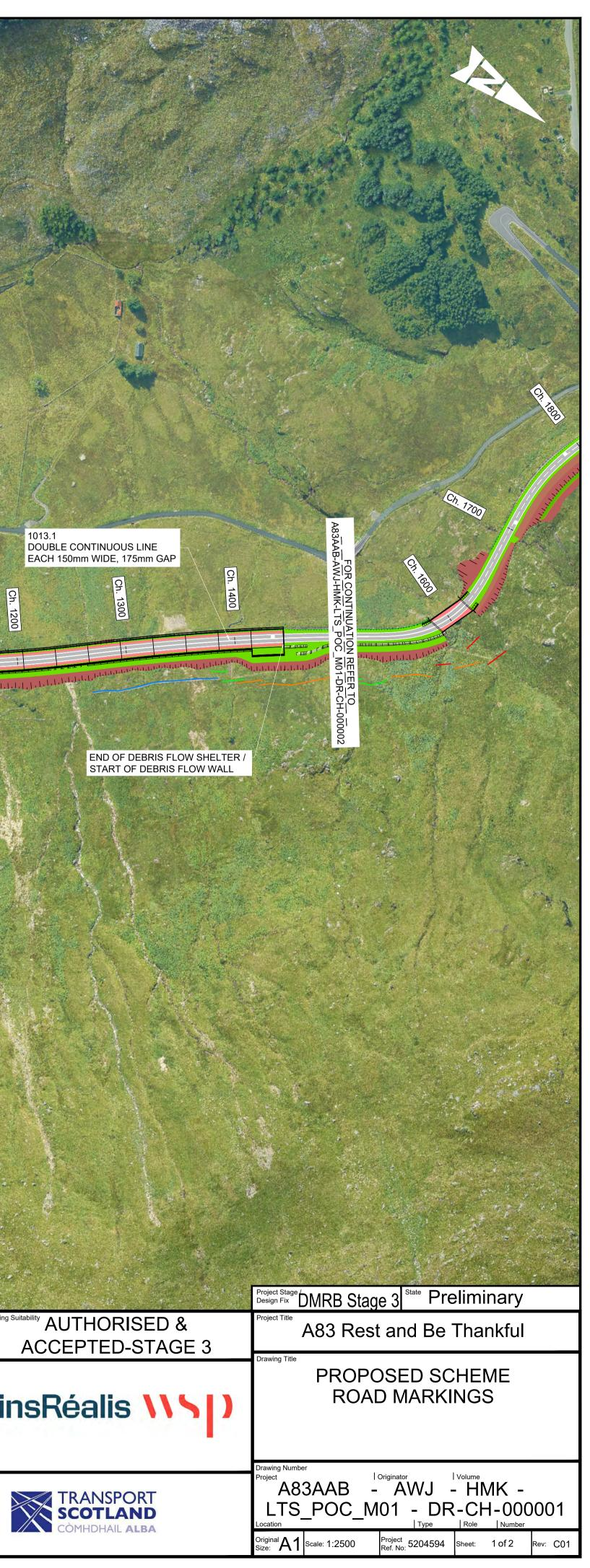


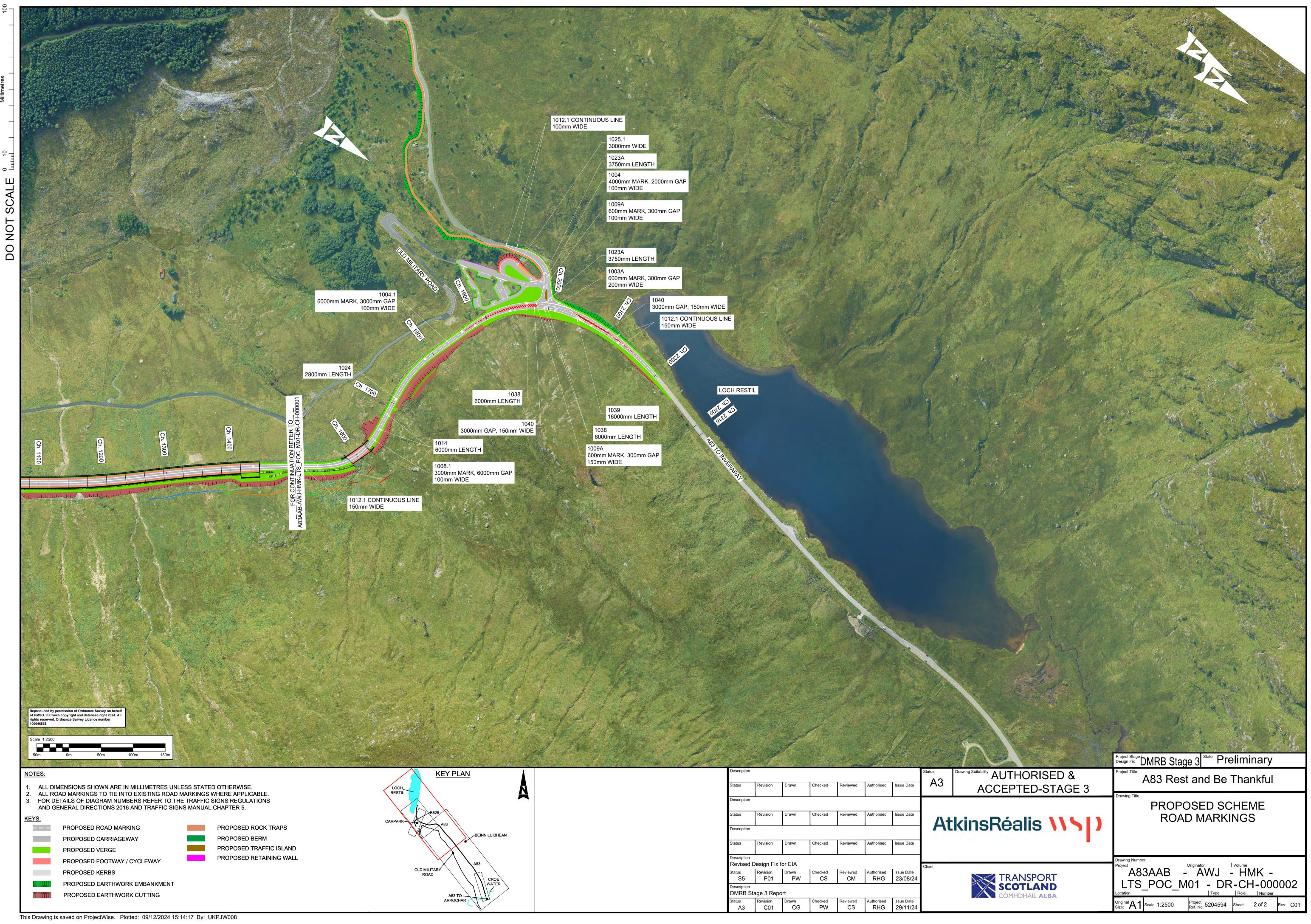




This Drawing is saved on ProjectWise. Plotted: 09/12/2024 15:11:03 By: UKPJW008

a	09/02/24	AtkinsRe
		AUNIISING
d	Issue Date 08/04/24	





							A3	
Status	Revision	Drawn	Checked	Reviewed	Authorised	Issue Date	73	
Description	•							
Status	Revision	Drawn	Checked	Reviewed	Authorised	Issue Date	At	
Description								N
Status	Revision	Drawn	Checked	Reviewed	Authorised	Issue Date		
Description								
Revised D	Design Fix f	or EIA					Client	
Status S5	Revision P01	Drawn PW	Checked CS	Reviewed CM	Authorised RHG	Issue Date 23/08/24		
Description DMRB Sta								
Status A3	Revision C01	Drawn CG	Checked PW	Reviewed CS	Authorised RHG	Issue Date 29/11/24		





9. Structures Drawings

OMR Improvements

A83AAB-AWJ-SBR-MTS_BRA-DR-CB-000002 – Bridge A – General Arrangement A83AAB-AWJ-SBR-MTS_BRB-DR-CB-000003 – Bridge B – Existing Structure – General Arrangement A83AAB-AWJ-SBR-MTS_BRB-DR-CB-000004 – Bridge B – General Arrangement A83AAB-AWJ-SBR-MTS_BRC-DR-CB-000003 – Bridge C – General Arrangement A83AAB-AWJ-SBR-MTS_BRD-DR-CB-000002 – Bridge D – General Arrangement

A83 – Debris Flow Shelter

A83AAB-AWJ-SSP-LTS_DFS_V01-DR-CB-001001 – General Arrangement – Vertical Columns A83AAB-AWJ-SSP-LTS_DFS_V01-DR-CB-001002 – Plan and Elevation – Vertical Columns – Sheet 1 of 4 A83AAB-AWJ-SSP-LTS_DFS_V01-DR-CB-001003 – Plan and Elevation – Vertical Columns – Sheet 2 of 4 A83AAB-AWJ-SSP-LTS_DFS_V01-DR-CB-001004 – Plan and Elevation – Vertical Columns – Sheet 3 of 4

File Name: A83AAB-AWJ-GEN-LTS_GEN-RP-ZZ-000021 | Revision: C01|





A83AAB-AWJ-SSP-LTS_DFS_V01-DR-CB-001005 – Plan and Elevation – Vertical Columns – Sheet 4 of 4 A83AAB-AWJ-SSP-LTS_DFS_V01-DR-CB-001008 – 3D Views – Vertical Columns A83AAB-AWJ-SSP-LTS_DFS_V01-DR-CB-001011 – Typical Sections – Vertical Columns

A83AAB-AWJ-SSP-LTS_DFS_V03-DR-CB-001001 – General Arrangement – Inclined V-Shape Columns A83AAB-AWJ-SSP-LTS_DFS_V03-DR-CB-001002 – Plan and Elevation – Inclined V-Shape Columns – Sheet 1 of 4 A83AAB-AWJ-SSP-LTS_DFS_V03-DR-CB-001003 – Plan and Elevation – Inclined V-Shape Columns – Sheet 2 of 4 A83AAB-AWJ-SSP-LTS_DFS_V03-DR-CB-001004 – Plan and Elevation – Inclined V-Shape Columns – Sheet 3 of 4 A83AAB-AWJ-SSP-LTS_DFS_V03-DR-CB-001005 – Plan and Elevation – Inclined V-Shape Columns – Sheet 3 of 4 A83AAB-AWJ-SSP-LTS_DFS_V03-DR-CB-001005 – Plan and Elevation – Inclined V-Shape Columns – Sheet 4 of 4 A83AAB-AWJ-SSP-LTS_DFS_V03-DR-CB-001008 – 3D Views – Inclined V-Shape Columns A83AAB-AWJ-SSP-LTS_DFS_V03-DR-CB-001011 – Typical Sections – Inclined V-Shape Columns

Debris Flow Protection Wall

A83AAB-AWJ-SSP-LTS_DFW_V01-DR-CB-001001 – General Arrangement

File Name: A83AAB-AWJ-GEN-LTS_GEN-RP-ZZ-000021 | Revision: C01|

Date: 09/12/24



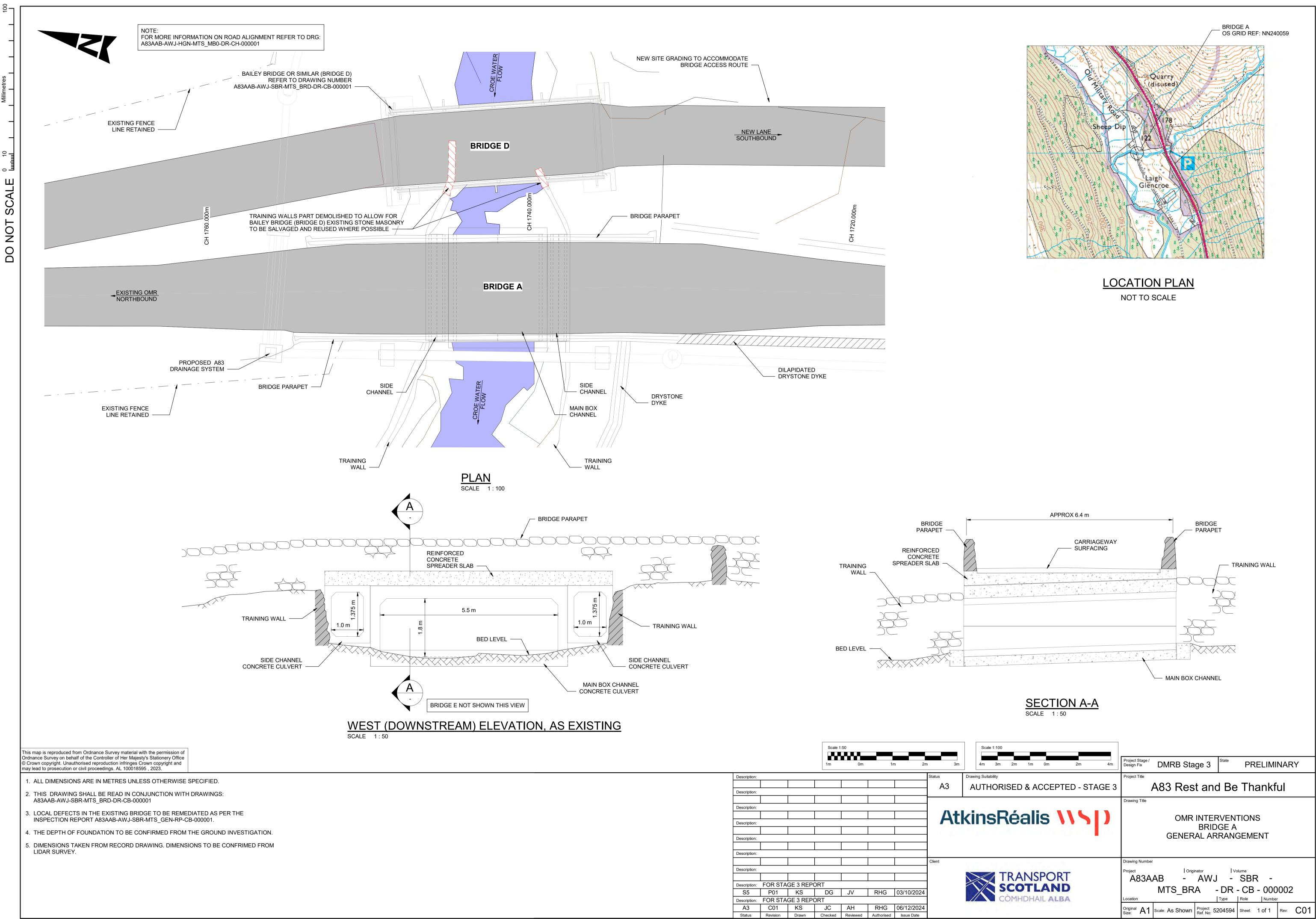


A83AAB-AWJ-SSP-LTS_DFW_V01-DR-CB-001002 – Cross Sections

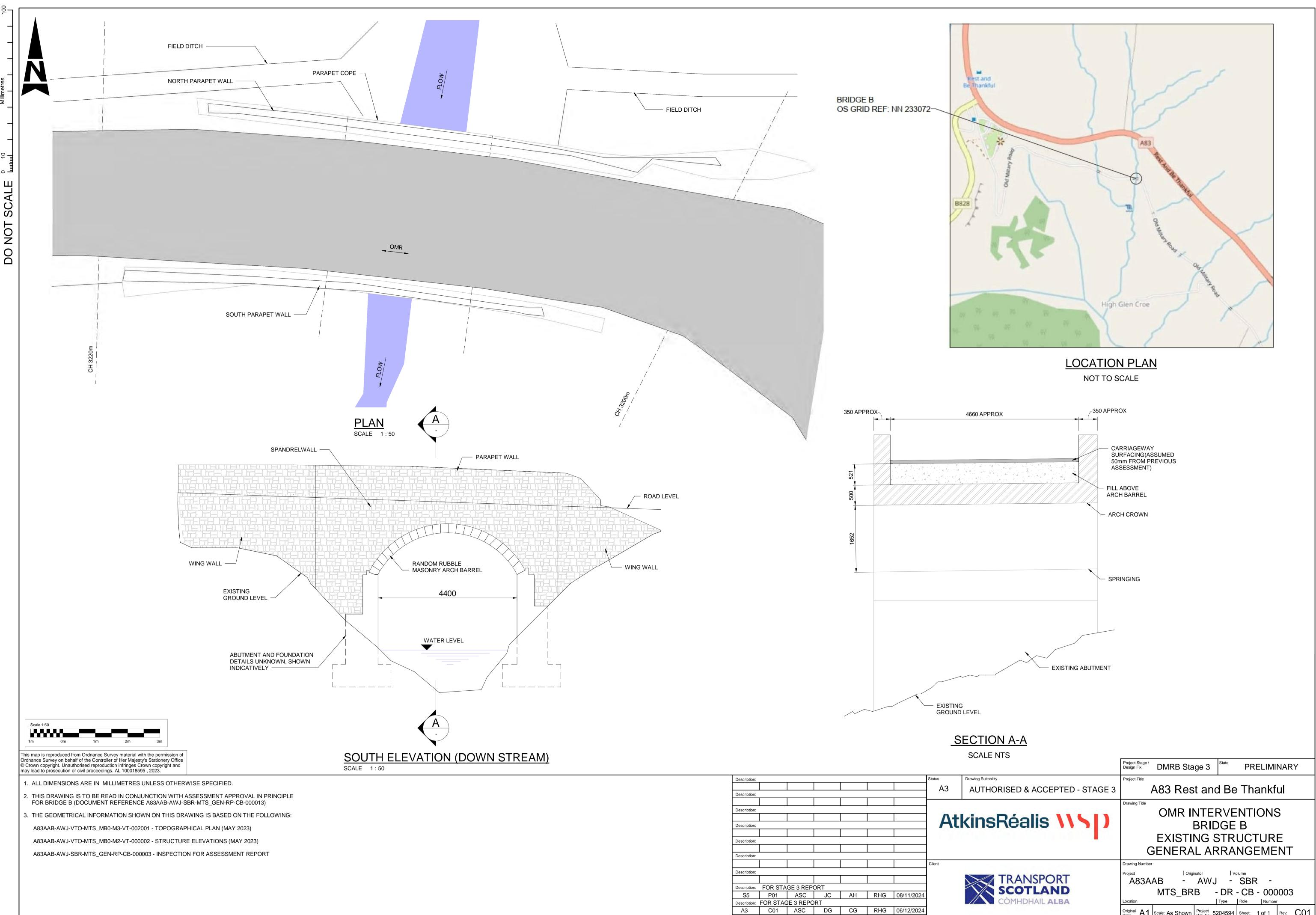
B02 Burn Bridge

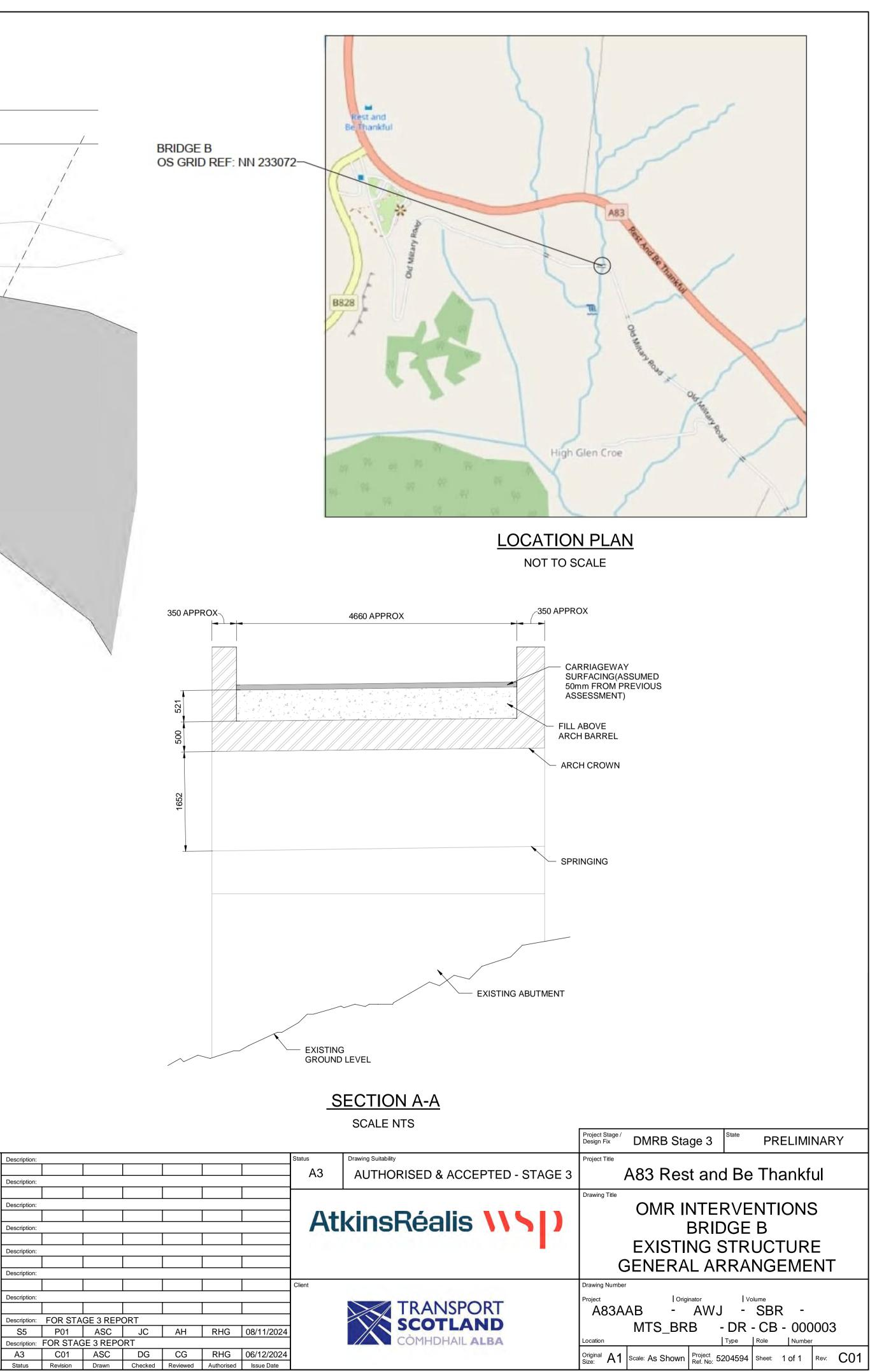
A83AAB-AWJ-SBR-LTS_B02_M01-DR-CB-101001 – General Arrangement

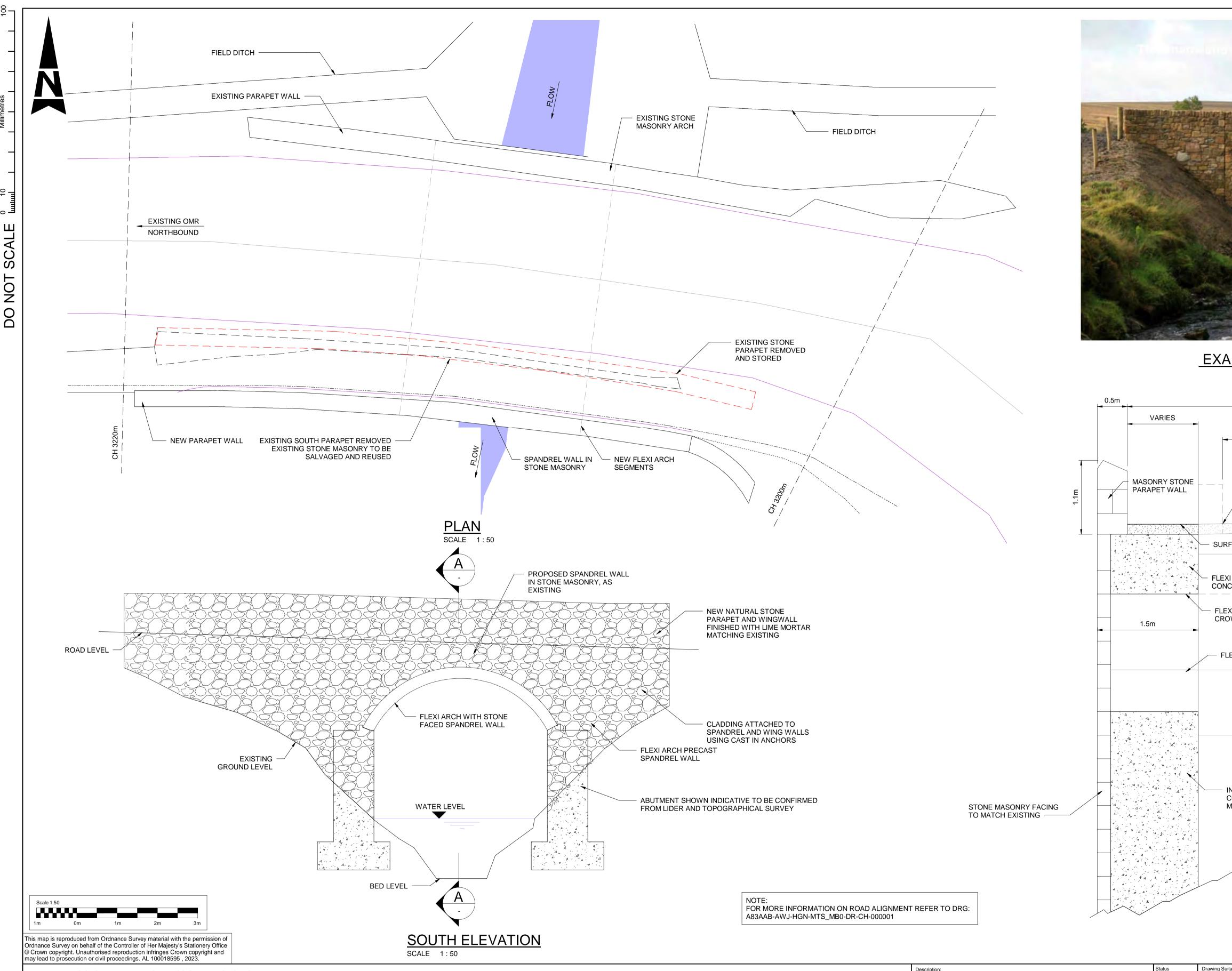
File Name: A83AAB-AWJ-GEN-LTS_GEN-RP-ZZ-000021 | Revision: C01|



			Scale 1	:50	1 r	m 2n	n 3m	4m 3
Description:	•			•			Status	Drawing Suitability
							A3	AUTHO
Description:	1				1	1		
Description:	1			1				
Description:							At	kins
Description:								
Description:	-			-		-		
							Client	
Description:	1	1	1	1	1	1		
Description:	FOR STA	GE 3 REP	<u> </u> DRT					XX
S5	P01	KS	DG	JV	RHG	03/10/2024		
Description:	FOR STA	GE 3 REP	ORT					
A3	C01	KS	JC	AH	RHG	06/12/2024		
Status	Revision	Drawn	Checked	Reviewed	Authorised	Issue Date		

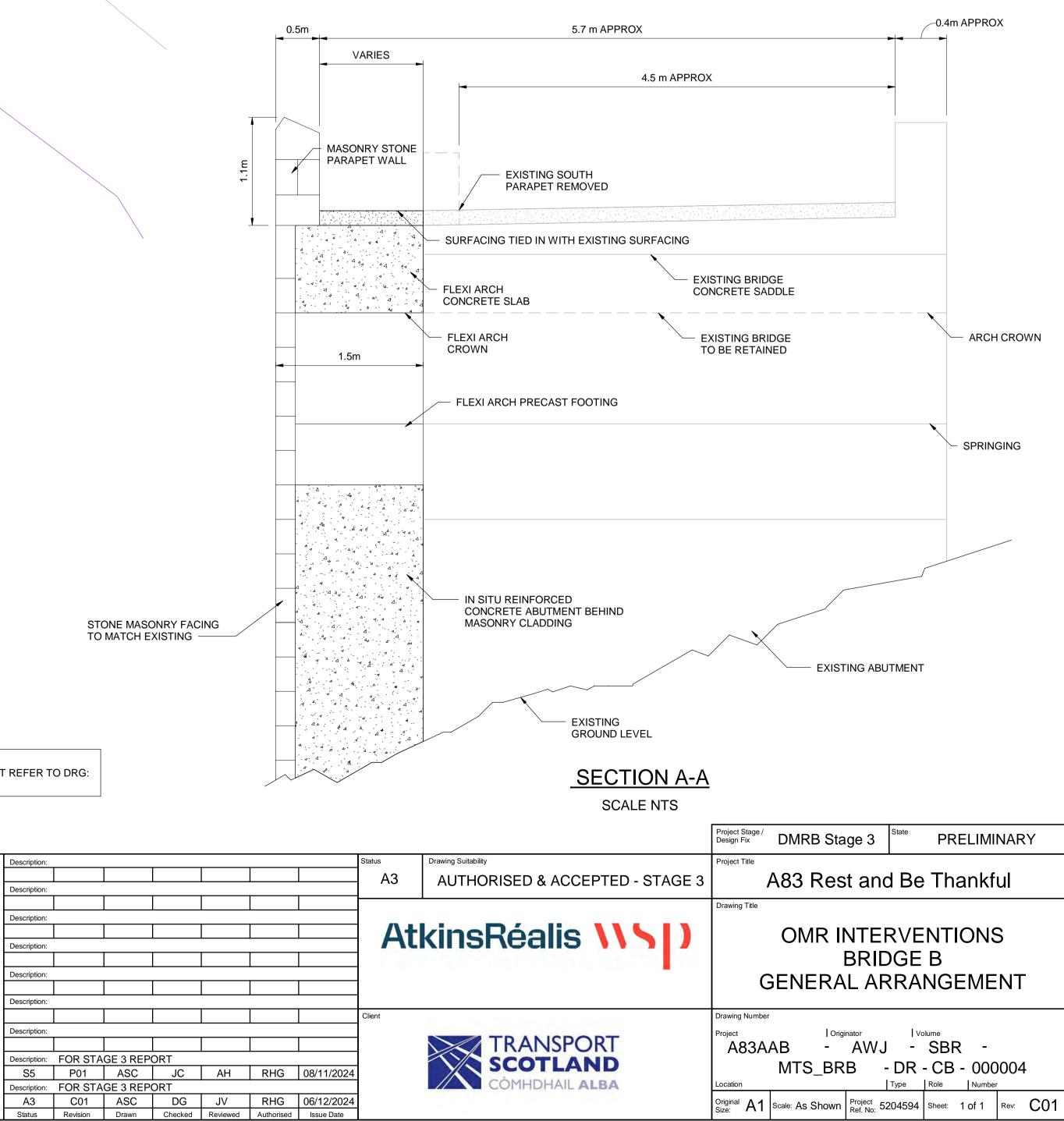






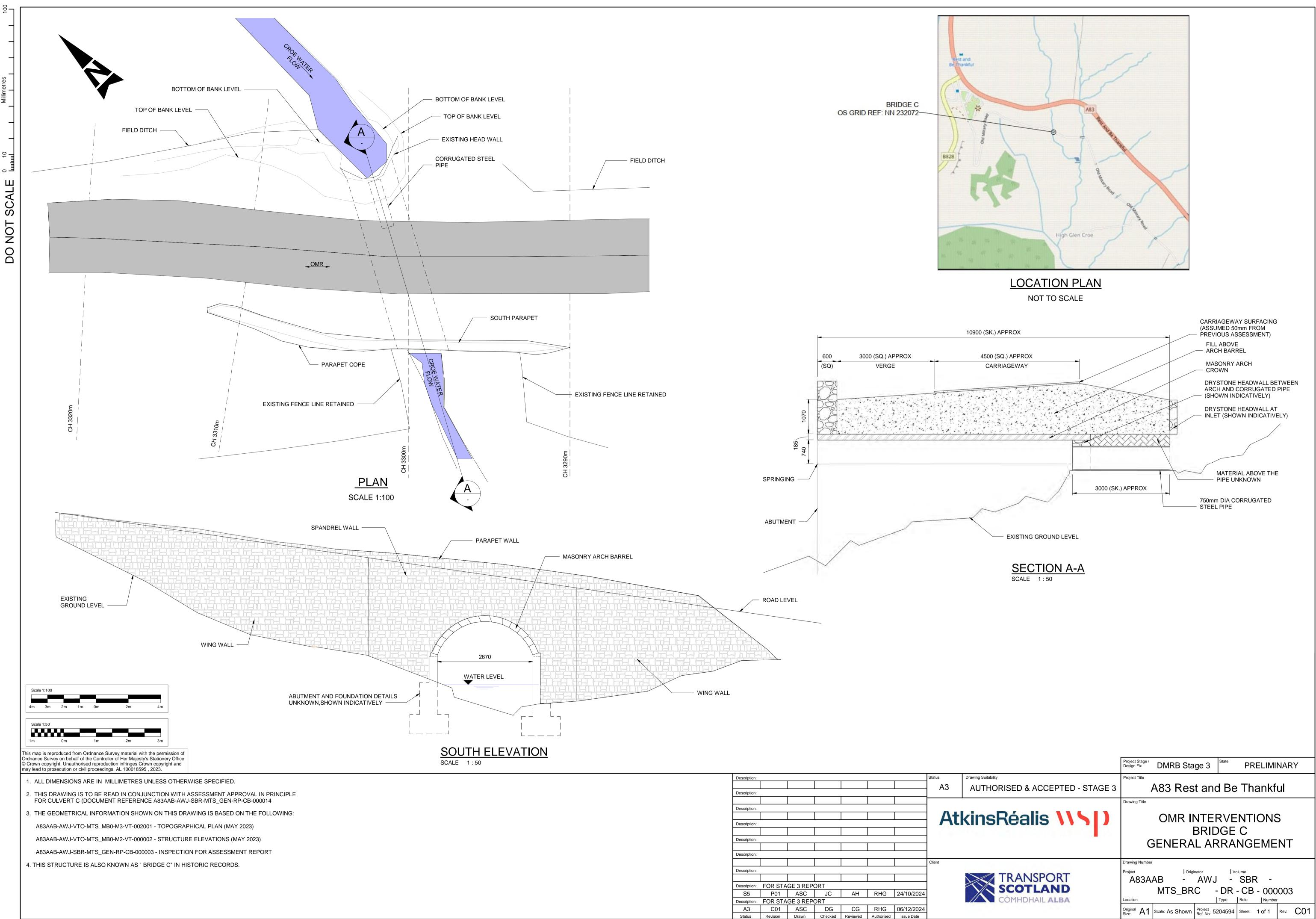
^{1.} ALL DIMENSIONS ARE IN METRES UNLESS OTHERWISE SPECIFIED.

- 2. EXISTING BRIDGE TO BE RETAINED WITH LOCAL DEFECTS REMEDIATED AS PER THE INSPECTION REPORT A83AAB-AWJ-SBR-MTS_GEN-RP-CB-000002.
- 3. THE DEPTH OF FOUNDATION TO BE CONFIRMED FROM THE GROUND INVESTIGATION.

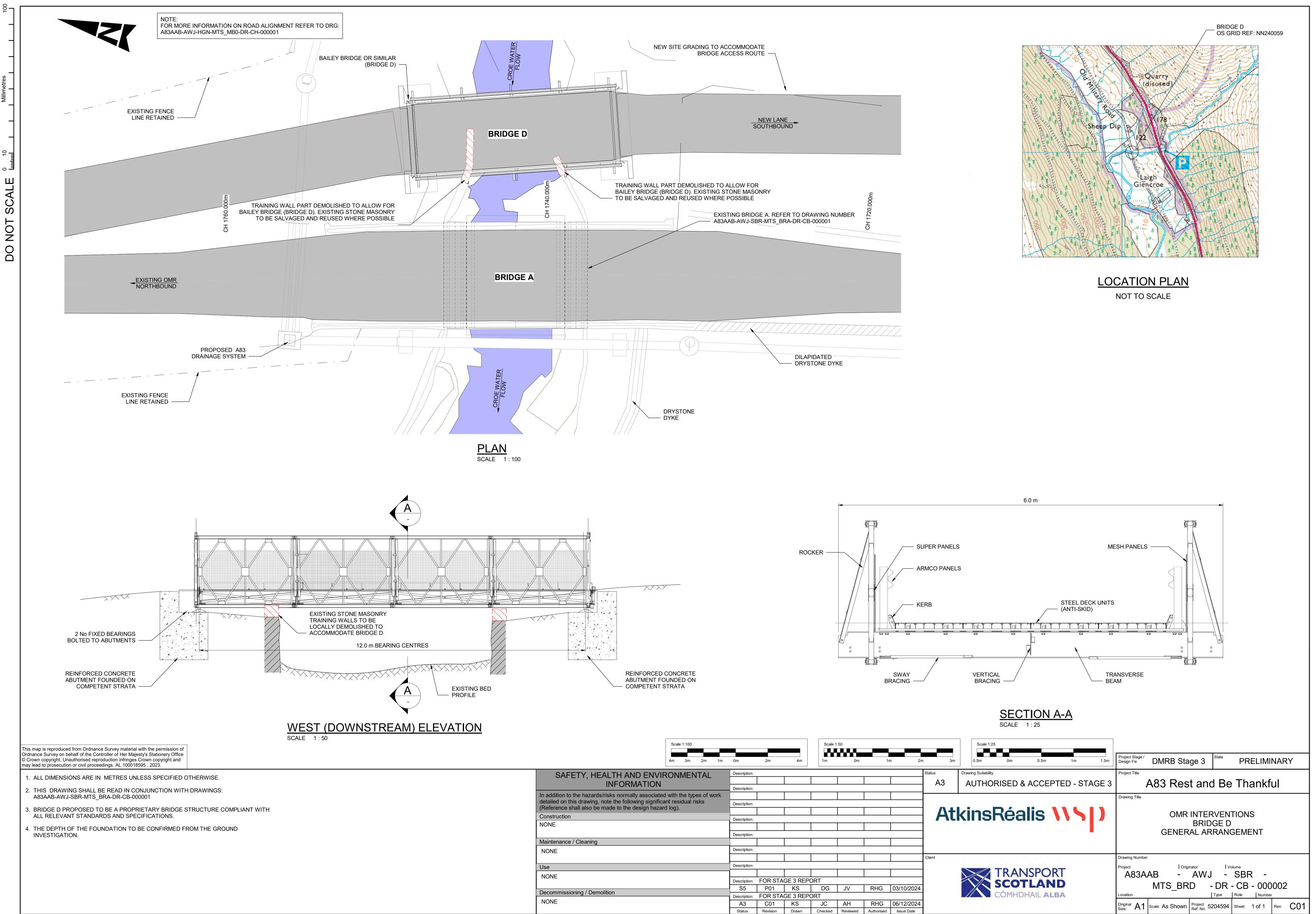


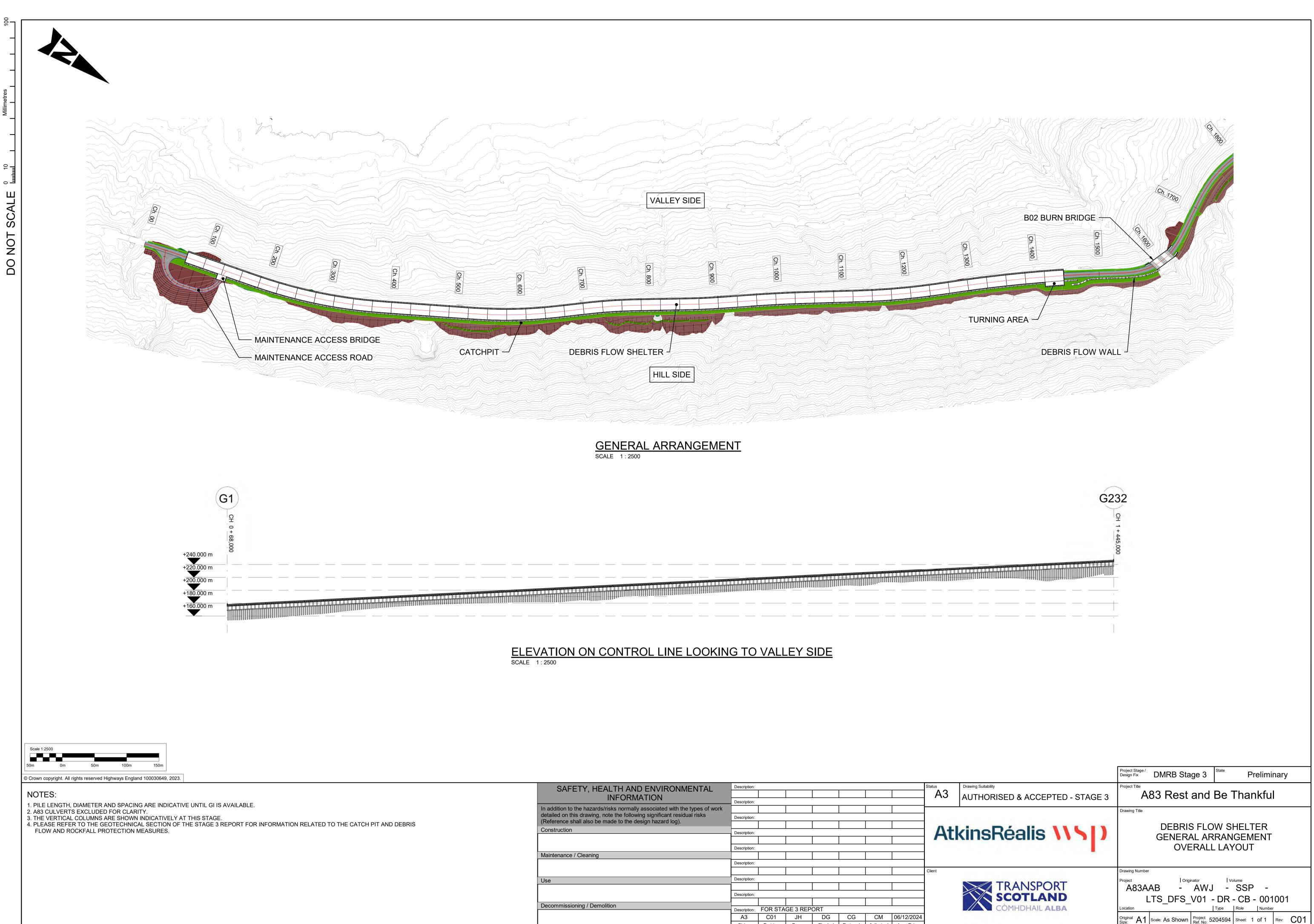


EXAMPLE OF TYPICAL BRIDGE FINISH




Description:		-			-		Status	Drawing Suitability
							A3	AUTHORIS
Description:			ı	r			-	
Description:			1	r				
								kinsR
Description:						i		
Description:								
Description:		ı —				1		
							Client	
Description:	1							
Description:	FOR STA	GE 3 REP	ORT			i		S SC
S5	P01	ASC	JC	AH	RHG	24/10/2024		
Description:	FOR STA	GE 3 REP	ORT					
A3	C01	ASC	DG	CG	RHG	06/12/2024		
Status	Revision	Drawn	Checked	Reviewed	Authorised	Issue Date		





			•		•			$\mathbf{}$	
С	AL	E	1	:	25	0	С		

SAFETY, HEALTH AND ENVIRONMENTAL	Description:							Status	Drawing Suitability
INFORMATION								A3	AUTHORISED
	Description:						-		
In addition to the hazards/risks normally associated with the types of work									
detailed on this drawing, note the following significant residual risks (Reference shall also be made to the design hazard log).	Description:								
Construction	Description:		-	_				Atl	kinsRé
	Description:								
Maintenance / Cleaning								1	
	Description:								
								Client	0.000
Use	Description:			-					
	Description:		-	-					
Decommissioning / Demolition	_								
	Description:	FOR STA	GE 3 REP	ORT					COM
	A3	C01	JH	DG	CG	CM	06/12/2024]	
	Status	Revision	Drawn	Checked	Reviewed	Authorised	Issue Date		



SAFETY, HEALTH AND ENVIRONMENTAL	Description:							Status	Drawing Suitability
INFORMATION								A3	
	Description:] /\\\	AUTHORISE
In addition to the hazards/risks normally associated with the types of work									
detailed on this drawing, note the following significant residual risks	Description:								
(Reference shall also be made to the design hazard log).									
Construction	Description:						-		kinsRe
	Description:						•		
Maintenance / Cleaning									
	Description:								
								Client	
Use	Description:						•		
	1								
	Description:								
Decommissioning / Demolition	Description:	FOR STA	GE 3 REP	ORT		•		1	CO
	A3	C01	JH	DG	CG	CM	06/12/2024	1	
	Status	Revision	Drawn	Checked	Reviewed	Authorised	Issue Date	1	